



Manual processing of AP, with its paper and mailing costs and labor-intensive workflows, is time consuming and expensive. And without clear audit trails, it leaves organizations at risk for non-compliance with government regulations.

AP automation uses multifunctional peripherals to bridge paper and physical environments with scanning, optical character recognition, routing, tracking, archiving, and electronic invoicing.

INVOICE

INVOICE









2.8 days to Manually Validate and Process an invoice¹

The average cost of processing an invoice with a low level of automation can be up to

times higher than the cost of processing with a

high level of automation along with inability to capture early payment discounts.

INVOICE



On average,

Cost of finding a lost invoice: \$125°

greater the chances of it being lost or misfiled.

INVOICE

Other issues associated with manual AP processing:

Cost to replace a

lost invoice: \$225°

INVOICE





inquiries on status and more time spent remediating disputes. Without automated filing and

archiving, this is even more of a challenge.



employees. INVOICE

izations with fewer than 250



controls.

inadequate process

Automated AP⁵

3.7 days

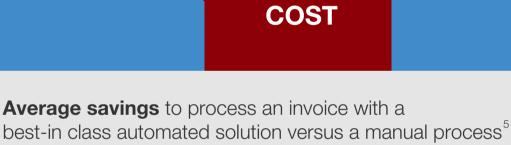
Manual AP

\$21.31

11.3 days

VS.

TIME \$4.34



1 Year

\$16.97

Less than



(3)

Time for an AP automation solution to achieve ROI⁶

The Advantages of Automated AP



SUBMIT

INVOICE

Data is available in near real time, has fewer errors, and can help to better manage overall finances.

Improved Financial Information

Increased Efficiency

Faster processing helps reduce overhead.

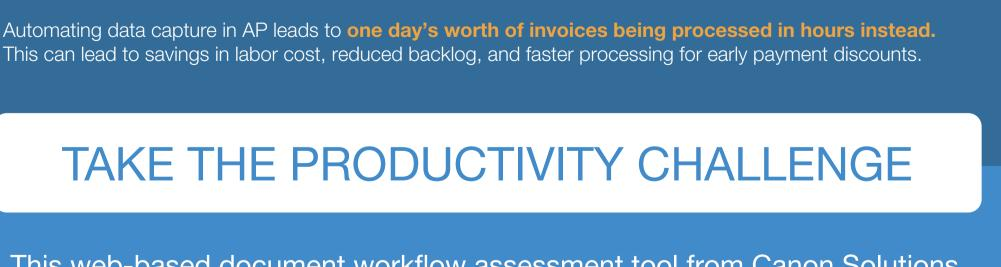
Early Payment Discounts and Avoid Late Fees Reduced delays and errors so payments are made on time.

INVOICE **Increased Security** Unlike paper processes, automated AP helps



to secure data and enables disaster recovery.

This can lead to savings in labor cost, reduced backlog, and faster processing for early payment discounts.



This web-based document workflow assessment tool from Canon Solutions America helps you evaluate business process performance in 5 KEY AREAS:



Document

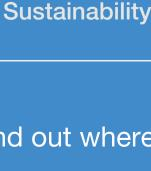


Management



Payable

Accounts



Benchmark your performance against other organizations and find out where to focus your efforts for the most impact.



productivity-challenge.com

- **SOURCES:** ¹ From the Shadows to the Forefront: AP Automation and the Strategic Vision, October 2013 ² IOMA's AP Department Benchmarks and Analysis 2014
- ³ Institute of Management and Administration, AP Department Benchmarks & Analysis, 2014 ⁵ E-Payables, Payments Automation for Operational Excellence, 2015

⁴ Aberdeen Group, July 2014

⁶ Overcoming the Top Pitfalls of Manual Invoice Processing (AIIM), 2014